



Home Learning Pack EYFS

Week 12

13/07/2020







Take a picture while you work through this booklet and tweet us **@ClassroomSecLtd** using the hashtags **#CSKids** and **#HomeLearningHero** to be in with a chance of winning a month's subscription to **classroomsecrets.co.uk**.

Maths – Numbers – Doubling

Look at the dice. Double the spots and write the answer in the box.



Maths – Numbers – Halving

Find half of each number below by drawing spots on each side of the domino. You could count out objects to help you with finding half. 6



This worksheet is part of our EYFS Home Learning Pack for Week 12. Visit kids.classroomsecrets.co.uk for online games to support learning.

Maths – Shape, Space and Measures – Time

Read the time on these clocks and draw a line to the correct time.











11 o'clock

1 o'clock

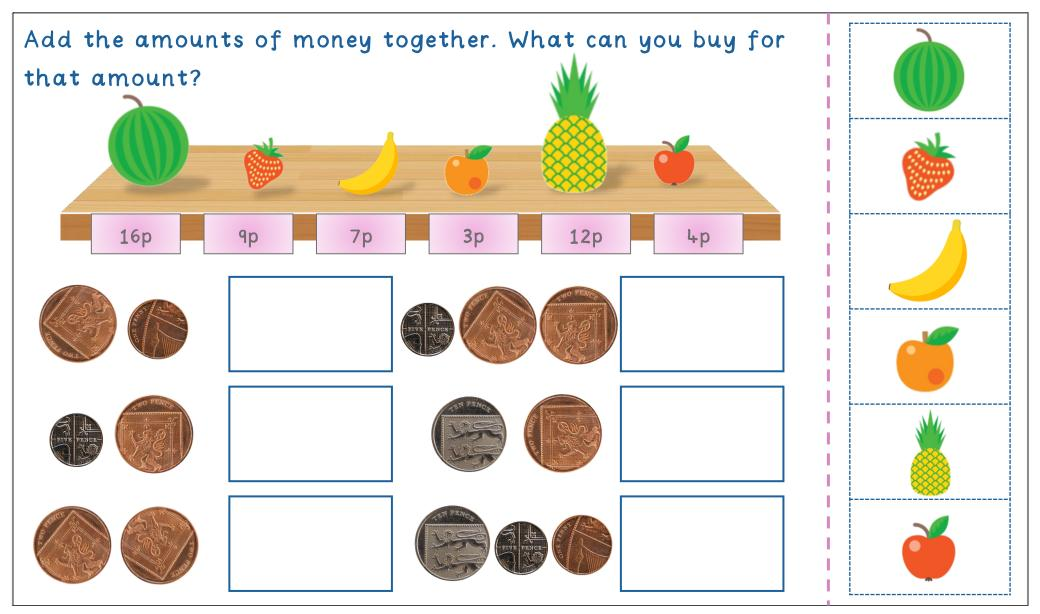
4 o'clock

6 o'clock

8 o'clock



Maths – Shape, Space and Measures – Money






This worksheet is part of our EYFS Home Learning Pack for Week 12. Visit kids.classroomsecrets.co.uk for online games to support learning.

Phonics – Match the Picture to the Phase 3 Sound

Say what you can see and draw a line to the phase 3 sound in the word.









air

ear

ure


air



Phonics – Segmenting a Word

Segment the sounds and then write the word on the line.

Think about where your letters should go!





JUICE

Phonics – Reading Tricky Words

Read the 'tricky' words in red to an adult. Draw a line to its matching pair. like when there little like when were were little there



Phonics – Writing Tricky Words

Read the tricky word to an adult. Cover it up then see if you can write it correctly on the line. said one come what out



Literacy – Reading Sentences

Read these sentences by blending the sounds in the words.

Draw a line to the matching picture.

Zack has a curl in his beard.



The fast train went to Blackpool.



Max had lots of hot chips at the funfair.



Literacy – Writing Captions

Can you think of a caption, or a sentence, to write for this picture? See if you can make your writing sit on the line!



Practical Ideas – Language, Physical and Creative



Introduce your child to a different language by teaching them key words in French. Can they repeat and learn three different words? You could use our home learning timetable for inspiration!



Set out drawing and collage materials and invite your child to make a picture for their new teacher. This will be a good way for your child to start thinking about the new school year.



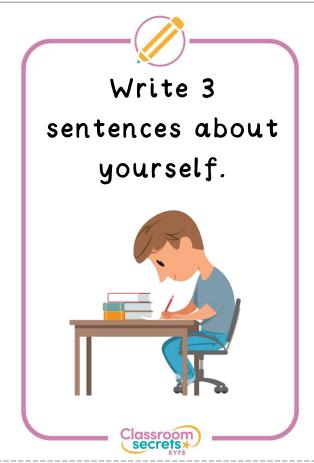
Ask your child to paint a picture to help their new teacher find out more about him or her. Set up paints, paper and drawing materials, and talk about your child's favourite activities.



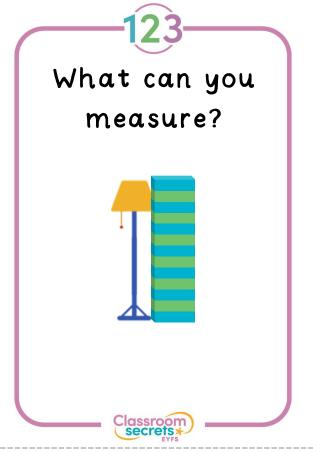
Practical Ideas – Maths, Phonics and Lockdown Live Activity



Have a look around your garden or local area and collect a range of natural objects. Make some double sets, where a small amount has been doubled, for example, double 3 is 6.



As part of looking forward to the next class, ask your child to think of three things about themselves that they can tell their new teacher. Ask your child to count the words in each sentence and segment the sounds they can hear.



Further guidance linked to this activity is on the next page. Or see it in action here https://www.youtube.com/user/Class roomSecretsLtd



EYFS Measuring Objects – Guidance for Parents/Carers

Activity Outcomes

Your child will learn how to measure different objects using blocks.

Setting up

What you will need

- Toys of different sizes such as toy dinosaurs or cars.
- Building blocks to measure with.

Activity Guide

Activity – Toy Measuring

- Give your child building blocks and toys of different sizes.
- They must measure the height or length of each toy by building the blocks to the matching height/length.
- Repeat the activity with the rest of the toys.

Questions you could ask your child during the activity

- What is the tallest toy?
- What is the shortest toy?
- How many blocks were used for the shortest toy?

Further Support and Ideas

- Watch this idea on YouTube here: https://www.youtube.com/watch?v=kwPt1KekCqE&t
- Children could measure images in books using the same method.
- For EYFS interactive games, visit <u>kids.classroomsecrets.co.uk</u>

